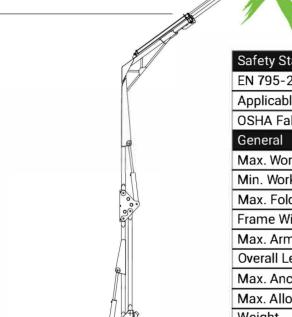
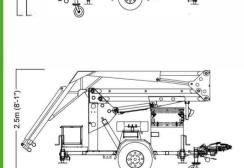
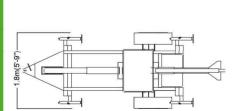
Highworx secure workplace connections





-9.2m (30'-2")



4.7m (15'-6")

| 1250 | SPEC SHEET |
|---|------------------------------------|
| ety Standards | |
| 795-2012 Class B | |
| plicable Fall Arrest Standards set forth in ANSI Z359.6 | |
| HA Fall Arrest Standards | |
| neral | |
| x. Working Height | 10m (34') with Mast Fully Extended |
| Working Lloight | 0.6m(2') |

| Max. Working Height10m (34') with Mast Fully ExtendedMin. Working Height0.6m (2')Max. Folded Height2.6m (8'-1")Frame Width1.7m (5'-9")Max. Arm Reach Out3m (9'-9.5")Overall Length4.7m (15'-6")Max. Anchor Point capacity141kg (310 lbs)Max. Allowable Users3Weight2676 kg (5,900 lbs)TowingMax. Towing SpeedPosted Highway SpeedAxle3175kg Torsion Axle w/ Cable BrakesTires225/75/R16 RadialsReceiver450mm (approx)Trailer Plug Wiring7-Pole Blade Style lead Operation 12 volt Battery (210 Amp hour rating) w/30A Fuse & Battery GuageControlsRemote (15 ft. cord length)Power Source12 volt Battery GuageCharging System220/110 Volt quick Smart ChargerOutrigger SystemFour (4) Manually Adjustable JacksHydraulicsFour (4) Manually Adjustable JacksFluid TypeMobil DT10 Excel 22Fluid Capacity47.3L (12.5 Gallons) | General | |
|--|----------------------------|-------------------------------------|
| Max. Folded Height2.6m (8'-1")Frame Width1.7m (5'-9")Max. Arm Reach Out3m (9'-9.5")Overall Length4.7m (15'-6")Max. Anchor Point capacity141kg (310 lbs)Max. Allowable Users3Weight2676 kg (5,900 lbs)TowingMax. Towing SpeedPosted Highway SpeedAxle3175kg Torsion Axle w/ Cable BrakesTires225/75/R16 RadialsReceiver450mm (approx)Trailer Plug Wiring7-Pole Blade Style leadOperationActuating MethodElectric-driven Hydraulic systemControlsRemote (15 ft. cord length)Power Source12 volt Battery (210 Amp hour rating) w/30A Fuse & Battery GuageCharging System220/110 Volt quick Smart ChargerOutrigger SystemFour (4) Manually Adjustable JacksHydraulicsFour (4) Manually Adjustable JacksHydraulicsFour (4) Monually Adjustable Jacks | Max. Working Height | 10m (34') with Mast Fully Extended |
| Frame Width1.7m (5'-9")Max. Arm Reach Out3m (9'-9.5")Overall Length4.7m (15'-6")Max. Anchor Point capacity141kg (310 lbs)Max. Anchor Point capacity141kg (310 lbs)Max. Allowable Users3Weight2676 kg (5,900 lbs)TowingMax. Towing SpeedMax. Towing SpeedPosted Highway SpeedAxle3175kg Torsion Axle w/ Cable BrakesTires225/75/R16 RadialsReceiver450mm (approx)Trailer Plug Wiring7-Pole Blade Style leadOperationIlectric-driven Hydraulic systemControlsRemote (15 ft. cord length)Power Source12 volt Battery (210 Amp hour rating) w/30A Fuse & Battery GuageCharging System220/110 Volt quick Smart ChargerOutrigger SystemFour (4) Manually Adjustable JacksHydraulicsFuid TypeMobil DT10 Excel 22Image | Min. Working Height | 0.6m (2') |
| Max. Arm Reach Out $3m (9'-9.5")$ Overall Length $4.7m (15'-6")$ Max. Anchor Point capacity $141kg (310 lbs)$ Max. Anchor Point capacity $141kg (310 lbs)$ Max. Allowable Users 3 Weight $2676 kg (5,900 lbs)$ Towing $Max. Towing Speed$ Max. Towing SpeedPosted Highway SpeedAxle $3175kg Torsion Axle w/ Cable Brakes$ Tires $225/75/R16$ RadialsReceiver $450mm (approx)$ Trailer Plug Wiring 7 -Pole Blade Style leadOperation $20/rention (15 ft. cord length)$ Power Source $12 volt Battery (210 Amp hour rating) w/30A Fuse & Battery GuageCharging System220/110 Volt quick Smart ChargerOutrigger SystemFour (4) Manually Adjustable JacksHydraulicsFuse 122$ | Max. Folded Height | 2.6m (8'-1") |
| Overall Length4.7m (15'-6")Max. Anchor Point capacity141kg (310 lbs)Max. Allowable Users3Weight2676 kg (5,900 lbs)TowingMax. Towing SpeedPosted Highway SpeedAxle3175kg Torsion Axle w/ Cable BrakesTires225/75/R16 RadialsReceiver450mm (approx)Trailer Plug Wiring7-Pole Blade Style leadOperationActuating MethodElectric-driven Hydraulic systemControlsRemote (15 ft. cord length)Power Source12 volt Battery (210 Amp hour rating) w/30A Fuse & Battery GuageCharging System220/110 Volt quick Smart ChargerOutrigger SystemFour (4) Manually Adjustable JacksHydraulicsFluid TypeMobil DT10 Excel 22 | Frame Width | 1.7m (5'-9") |
| Max. Anchor Point capacity141kg (310 lbs)Max. Allowable Users3Weight2676 kg (5,900 lbs)TowingMax. Towing SpeedPosted Highway SpeedAxle3175kg Torsion Axle w/ Cable BrakesTires225/75/R16 RadialsReceiver450mm (approx)Trailer Plug Wiring7-Pole Blade Style leadOperationActuating MethodElectric-driven Hydraulic systemControlsRemote (15 ft. cord length)Power Source12 volt Battery (210 Amp hour rating) w/30A Fuse & Battery GuageCharging System220/110 Volt quick Smart ChargerOutrigger SystemFour (4) Manually Adjustable JacksHydraulicsFluid TypeMobil DT10 Excel 22 | Max. Arm Reach Out | 3m (9'-9.5") |
| Max. Allowable Users3Weight2676 kg (5,900 lbs)TowingMax. Towing SpeedPosted Highway SpeedAxle3175kg Torsion Axle w/ Cable BrakesTires225/75/R16 RadialsReceiver450mm (approx)Trailer Plug Wiring7-Pole Blade Style leadOperationActuating MethodElectric-driven Hydraulic systemControlsRemote (15 ft. cord length)Power Source12 volt Battery (210 Amp hour rating) w/30A Fuse & Battery GuageCharging System220/110 Volt quick Smart ChargerOutrigger SystemFour (4) Manually Adjustable JacksHydraulicsFluid TypeMobil DT10 Excel 22 | Overall Length | 4.7m (15'-6") |
| Weight2676 kg (5,900 lbs)TowingMax. Towing SpeedPosted Highway SpeedAxle3175kg Torsion Axle w/ Cable BrakesTires225/75/R16 RadialsReceiver450mm (approx)Trailer Plug Wiring7-Pole Blade Style leadOperationImage: ControlsActuating MethodElectric-driven Hydraulic systemControlsRemote (15 ft. cord length)Power Source12 volt Battery (210 Amp hour rating) w/30A Fuse & Battery GuageCharging System220/110 Volt quick Smart ChargerOutrigger SystemFour (4) Manually Adjustable JacksHydraulicsImage: Control SupportFluid TypeMobil DT10 Excel 22 | Max. Anchor Point capacity | 141kg (310 lbs) |
| TowingMax. Towing SpeedPosted Highway SpeedAxle3175kg Torsion Axle w/ Cable BrakesTires225/75/R16 RadialsReceiver450mm (approx)Trailer Plug Wiring7-Pole Blade Style leadOperationActuating MethodElectric-driven Hydraulic systemControlsRemote (15 ft. cord length)Power Source12 volt Battery (210 Amp hour rating) w/30A Fuse & Battery GuageCharging System220/110 Volt quick Smart ChargerOutrigger SystemFour (4) Manually Adjustable JacksHydraulicsMobil DT10 Excel 22 | Max. Allowable Users | 3 |
| Max. Towing SpeedPosted Highway SpeedAxle3175kg Torsion Axle w/ Cable BrakesTires225/75/R16 RadialsReceiver450mm (approx)Trailer Plug Wiring7-Pole Blade Style leadOperationImage: ControlsActuating MethodElectric-driven Hydraulic systemControlsRemote (15 ft. cord length)Power Source12 volt Battery (210 Amp hour rating) w/30A Fuse & Battery GuageCharging System220/110 Volt quick Smart ChargerOutrigger SystemFour (4) Manually Adjustable JacksHydraulicsImage: Charging SystemFluid TypeMobil DT10 Excel 22 | Weight | 2676 kg (5,900 lbs) |
| Axle3175kg Torsion Axle w/ Cable BrakesTires225/75/R16 RadialsReceiver450mm (approx)Trailer Plug Wiring7-Pole Blade Style leadOperationActuating MethodElectric-driven Hydraulic systemControlsRemote (15 ft. cord length)Power Source12 volt Battery (210 Amp hour rating) w/30A Fuse & Battery GuageCharging System220/110 Volt quick Smart ChargerOutrigger SystemFour (4) Manually Adjustable JacksHydraulicsMobil DT10 Excel 22 | Towing | |
| Tires225/75/R16 RadialsReceiver450mm (approx)Trailer Plug Wiring7-Pole Blade Style leadOperationImage: SystemActuating MethodElectric-driven Hydraulic systemControlsRemote (15 ft. cord length)Power Source12 volt Battery (210 Amp hour rating) w/30A Fuse & Battery GuageCharging System220/110 Volt quick Smart ChargerOutrigger SystemFour (4) Manually Adjustable JacksHydraulicsImage: SystemFluid TypeMobil DT10 Excel 22 | Max. Towing Speed | Posted Highway Speed |
| Receiver450mm (approx)Trailer Plug Wiring7-Pole Blade Style leadOperationImage: SystemActuating MethodElectric-driven Hydraulic systemControlsRemote (15 ft. cord length)Power Source12 volt Battery (210 Amp hour rating) w/30A Fuse & Battery GuageCharging System220/110 Volt quick Smart ChargerOutrigger SystemFour (4) Manually Adjustable JacksHydraulicsImage: SystemFluid TypeMobil DT10 Excel 22 | Axle | 3175kg Torsion Axle w/ Cable Brakes |
| Trailer Plug Wiring7-Pole Blade Style leadOperationActuating MethodElectric-driven Hydraulic systemControlsRemote (15 ft. cord length)Power Source12 volt Battery (210 Amp hour rating) w/30A Fuse & Battery GuageCharging System220/110 Volt quick Smart ChargerOutrigger SystemFour (4) Manually Adjustable JacksHydraulicsMobil DT10 Excel 22 | Tires | 225/75/R16 Radials |
| OperationActuating MethodElectric-driven Hydraulic systemControlsRemote (15 ft. cord length)Power Source12 volt Battery (210 Amp hour rating) w/30A Fuse & Battery GuageCharging System220/110 Volt quick Smart ChargerOutrigger SystemFour (4) Manually Adjustable JacksHydraulicsFluid TypeMobil DT10 Excel 22 | Receiver | 450mm (approx) |
| Actuating MethodElectric-driven Hydraulic systemControlsRemote (15 ft. cord length)Power Source12 volt Battery (210 Amp hour rating) w/30A Fuse & Battery GuageCharging System220/110 Volt quick Smart ChargerOutrigger SystemFour (4) Manually Adjustable JacksHydraulicsFluid TypeMobil DT10 Excel 22 | Trailer Plug Wiring | 7-Pole Blade Style lead |
| ControlsRemote (15 ft. cord length)Power Source12 volt Battery (210 Amp hour rating) w/30A Fuse & Battery GuageCharging System220/110 Volt quick Smart ChargerOutrigger SystemFour (4) Manually Adjustable JacksHydraulicsFluid TypeMobil DT10 Excel 22 | Operation | |
| Power Source12 volt Battery (210 Amp hour rating) w/30A Fuse & Battery GuageCharging System220/110 Volt quick Smart ChargerOutrigger SystemFour (4) Manually Adjustable JacksHydraulicsFluid TypeMobil DT10 Excel 22 | Actuating Method | Electric-driven Hydraulic system |
| w/30A Fuse & Battery GuageCharging System220/110 Volt quick Smart ChargerOutrigger SystemFour (4) Manually Adjustable JacksHydraulicsFluid TypeMobil DT10 Excel 22 | Controls | Remote (15 ft. cord length) |
| Charging System220/110 Volt quick Smart ChargerOutrigger SystemFour (4) Manually Adjustable JacksHydraulicsFluid TypeMobil DT10 Excel 22 | Power Source | |
| Outrigger SystemFour (4) Manually Adjustable JacksHydraulicsFluid TypeMobil DT10 Excel 22 | | |
| Hydraulics Fluid Type Mobil DT10 Excel 22 | Charging System | |
| Fluid Type Mobil DT10 Excel 22 | Outrigger System | Four (4) Manually Adjustable Jacks |
| | Hydraulics | |
| Fluid Capacity 47.3L (12.5 Gallons) | Fluid Type | Mobil DT10 Excel 22 |
| | Fluid Capacity | 47.3L (12.5 Gallons) |

*SRLs not included.

www.highworx.ie

www.highworx.ie

+353 (0) 1 5563424

sales@highworx.ie

Company Registration Number: 469261